

UVic CES Faculty Report for Courses Offered in SC (201501)

UVic Course Experience Survey - Fall 2014/Spring 2015

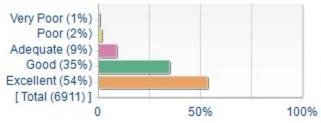
Project Audience 13306 Responses Received 5823 Response Ratio 44%

Creation Date Wed, May 13, 2015

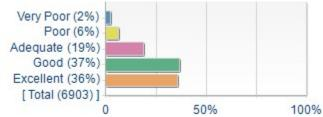


I Instructor's Teaching - Students' Ratings on the Following Statements:

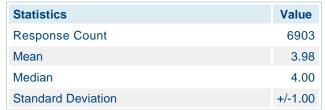
The instructor was prepared for course sessions



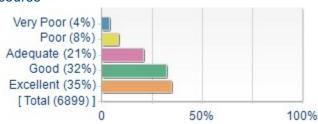
2. The instructor's explanations of concepts w	vere
clear	



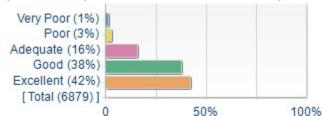
Statistics	Value
Response Count	6911
Mean	4.39
Median	5.00
Standard Deviation	+/-0.77



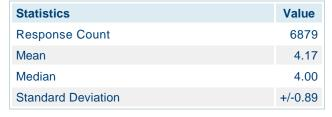
3. The instructor motivated you to learn in this course



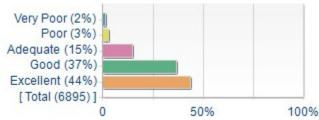
4. The instructor was available to answer your questions or provide extra assistance as required



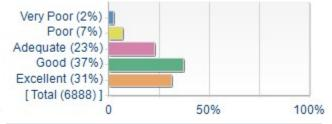
Statistics	Value
Response Count	6899
Mean	3.85
Median	4.00
Standard Deviation	+/-1.11



5. The instructor ensured that your assignments and tests were returned within a reasonable time



6. The instructor was helpful in providing feedback
to you to improve your learning in this course



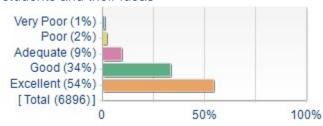
Statistics	Value
Response Count	6895
Mean	4.18
Median	4.00
Standard Deviation	+/-0.91

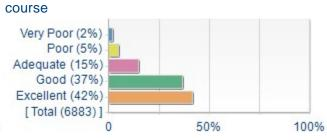
Statistics	Value
Response Count	6888
Mean	3.89
Median	4.00
Standard Deviation	+/-1.00

- 7. The instructor demonstrated respect for
- 8. Overall, the instructor was effective in this

CES Roll-up by Faculty Code Report (SC 201501)

students and their ideas



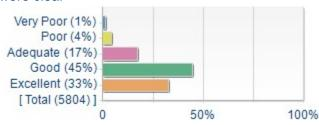


Statistics	Value
Response Count	6896
Mean	4.39
Median	5.00
Standard Deviation	+/-0.81

Statistics	Value
Response Count	6883
Mean	4.12
Median	4.00
Standard Deviation	+/-0.96

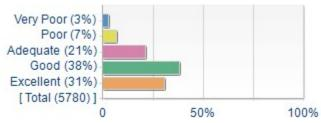
Il Course Design - Students' Ratings on the Following Statements:

1. The course structure, goals and requirements were clear



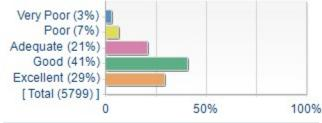
Statistics	Value
Response Count	5804
Mean	4.03
Median	4.00
Standard Deviation	+/-0.88

3. The assigned work helped your understanding of the course content



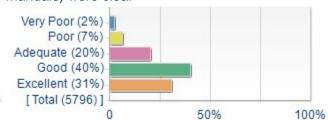
Statistics	Value
Response Count	5780
Mean	3.88
Median	4.00
Standard Deviation	+/-1.01

5. The methods of assessment used to evaluate your learning in the course were fair



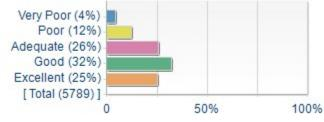
Statistics	Value
Response Count	5799
Mean	3.87
Median	4.00

2. The materials provided for learning the course content (e.g. handouts, posted material, lab manuals) were clear



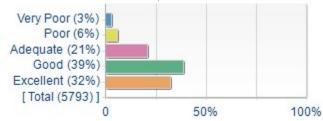
Statistics	Value
Response Count	5796
Mean	3.90
Median	4.00
Standard Deviation	+/-0.99

4. The course provided opportunities for you to become engaged with the course material, for example through class discussions, group work, student presentations, on-line chat, or experiential learning




Statistics	Value
Response Count	5789
Mean	3.62
Median	4.00
Standard Deviation	+/-1.12

6. The course provided relevant skills and information (e.g. to other courses, your future career, or other contexts)

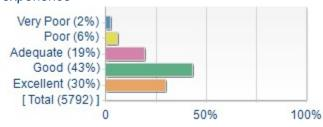


Statistics	Value
Response Count	5793
Mean	3.92



Median	4.00
Standard Deviation	+/-0.99

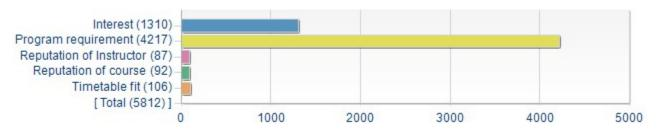
7. Overall, the course offered an effective learning experience



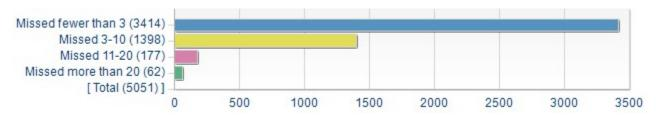
Statistics	Value
Response Count	5792
Mean	3.92
Median	4.00
Standard Deviation	+/-0.96

III Statements About The Students:

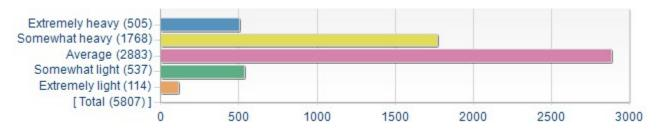
My primary reason for taking the course.



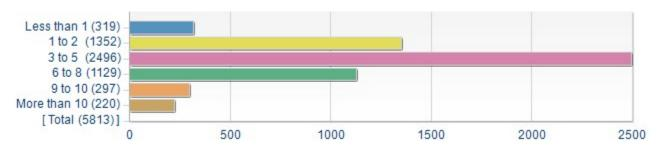
The approximate number of classes or labs that I did not attend



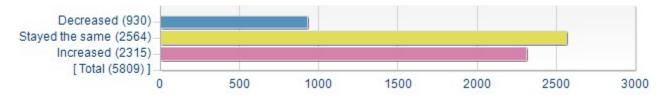
Relative to other courses I have taken at UVic, the workload in this course was



The approximate number of hours per week I spent studying for this course outside of class time:

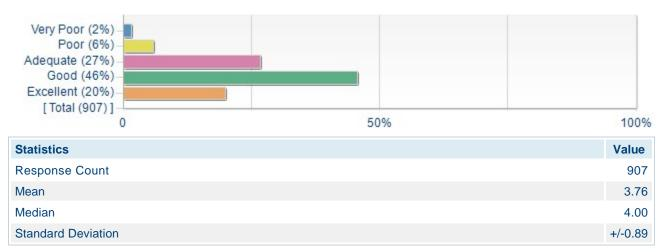


As a result of my experience in this course, my interest in the material:

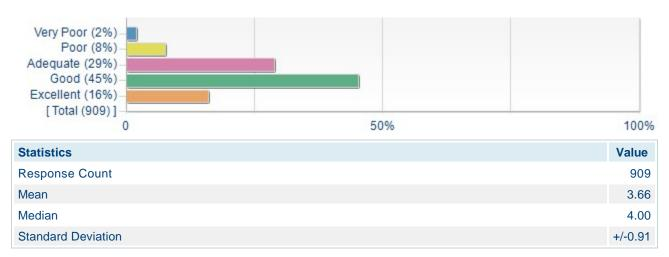


IV Additional Statments:

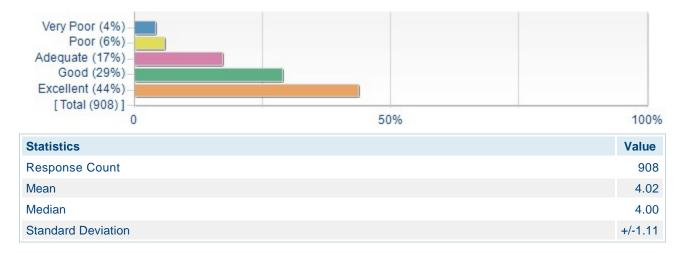
The way the assignments were weighted (as a proportion of the final grad) was fair and logical.



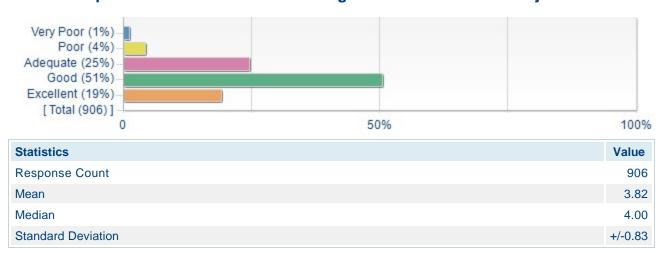
The workload was manageable and spread evenly throughout the length of the course.



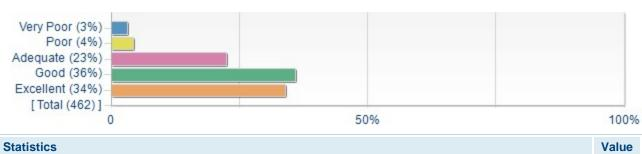
The instructor spoke in a clear and concise manner.



The course provided a balanced and thorough examination of the subject.



Please answer only if you are evaluating a seminar: The instructor adequately guided the discussion so that objectives were met within each class.



Statistics	Value
Response Count	462
Mean	3.93
Median	4.00
Standard Deviation	+/-1.01